# Bayshore Village Drinking Water System

Waterworks # 220012724
System Category – Large Municipal Residential

### **Annual Water Report**

Prepared For: The Township of Ramara

Reporting Period of January 1<sup>st</sup> – December 31<sup>st</sup>, 2022

Issued: February 24, 2023

Revision: 0

**Operating Authority:** 



# Rev. 0 Bayshore Village Drinking Water System – 2022 Annual Reports Issued: February 24, 2023

#### **Table of Contents**

Annual Water Report	1
Report Availability	1
Compliance Report Card	1
System Process Description	1
Raw Source	1
Treatment	2
Treatment Chemicals used during the reporting year:	2
Summary of Non-Compliance	2
Adverse Water Quality Incidents	2
Non-Compliance	2
Non-Compliance Identified in a Ministry Inspection:	2
Flows	2
Raw Water Flows	2
Total Monthly Flows (m³/d)-Well #3	3
Monthly Rated Flows (L/s)-Well #3	3
Total Monthly Flows (m³/d)-Well #4	4
Monthly Rated Flows (L/s)-Well #4	4
Total Monthly Flows- (m³/d)-Well #5	5
Monthly Rated Flows (L/s)-Well #5	5
Treated Water Flows	5
System Reserve Capacity	6
Monthly Rated Flows	7
Annual Total Flow Comparison	7
Regulatory Sample Results Summary	8
Microbiological Testing	8
Operational Testing	8
Inorganic Parameters	8, 9
Schedule 15 Sampling:	9
Organic Parameters	10, 11
Additional Legislated Samples	11
Inorganic or Organic Parameter Exceedances	11

Rev. 0 Bayshore Village Drinking Water System – 2022 Annual Reports Issued: February 24, 2023	
Major Maintenance Summary12	
WTRS Submission ConfirmationA	

#### **Report Availability**

This system does <u>not</u> serve more than 10,000 residence and the annual reports will be available to residents at the Township Of Ramara Administration Office and on the Township's website at <u>www.ramara.ca</u>. Notification that reports are available free of charge will be made on the Township of Ramara website. The Township of Ramara Administration Office is located at 2297 Highway 12, Brechin, ON LOK 1B0.

#### **Compliance Report Card**

**Drinking Water System Number: 220012724** 

**Drinking Water System Name:** Bayshore Village DWS **Drinking Water System Owner:** Township of Ramara

**Drinking Water System Category:** Large Municipal Residential **Period Being Reported:** January 1, 2022 - December 31, 2022

	# of Events	Date	Details
Health & Safety			
Number of Incidents	0		
Drinking Water			
MECP Inspections	2	December 14, 2021	Announced –Detailed Drinking Water Inspection –no rating available at time of issuance in 2021 annual report- Final Inspection Rating of 98.74 %
		January 18, 2023	Unannounced –Focused Drinking Water Inspection –Final Inspection Rating not available at time of issuance
AWQI	0		
Number of Non-Compliances	0		
Number of Boil Water Advisories	0		

#### **System Process Description**

#### **Raw Source**

The Bayshore Village DWS is supplied with raw groundwater from three non-GUDI wells: Well # 3, # 4 and #5.

#### **Treatment**

The treatment system consists of the following:

- Sodium hypochlorite primary disinfection system
- One (1) reservoir
- A high lift pumping system
- Stand-by diesel generator on-site

#### **Treatment Chemicals used during the reporting year:**

Chemical Name	Use	Supplier
Sodium Hypochlorite	Disinfection	Brenntag

#### **Summary of Non-Compliance**

#### **Adverse Water Quality Incidents**

Date	AWQI#	Location	Problem	Details	Legislation	Corrective Action Taken	
There were no adverse water quality incidents during this period.							

#### Non-Compliance

Legislation	Requirement(s) system failed to meet	Duration of the failure (i.e. date(s))	Corrective Action	Status			
There were no non-compliances during this period.							

#### Non-Compliance Identified in a Ministry Inspection:

Legislation	Requirement(s) system failed to meet	Duration of the failure (i.e. date(s))	Corrective Action	Status				
There were no non-compliances identified during the Ministry Inspection at the time of issuance.								

#### **Flows**

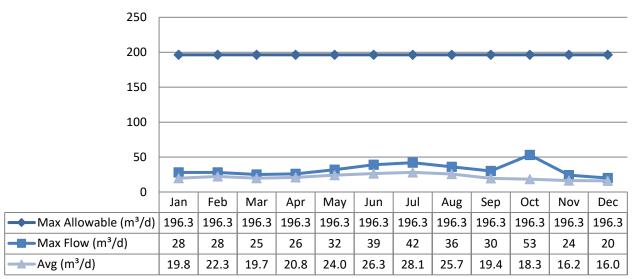
The Bayshore Village Drinking Water System is operating on average under half the rated capacity.

#### **Raw Water Flows**

The Raw Water flows are regulated under the Permit to Take Water. 2022 Raw Flow Data was submitted to the Ministry electronically under permit #5467-9TFT9U. The confirmation and a copy of the data that was submitted are attached in Appendix A.

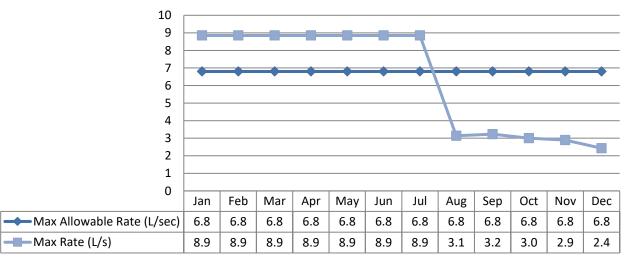
#### Total Monthly Flows (m³/d)

Max Allowable PTTW - Well #3



#### Monthly Rated Flows (L/s)

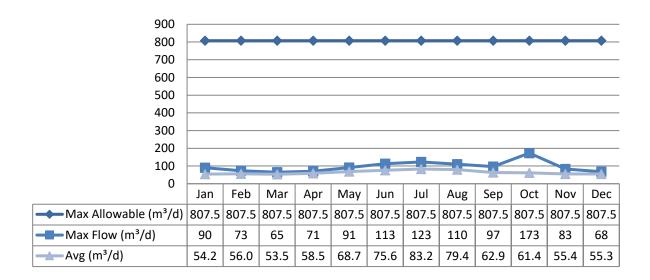
Max allowable rate - PTTW - Well #3



Note: The above table shows there were exceedances in instantaneous peak flow rate (L/s) this is due to well pump start-up and was not sustained. The actual limit in the PTTW is 409L/min. All spikes are reviewed for compliance.

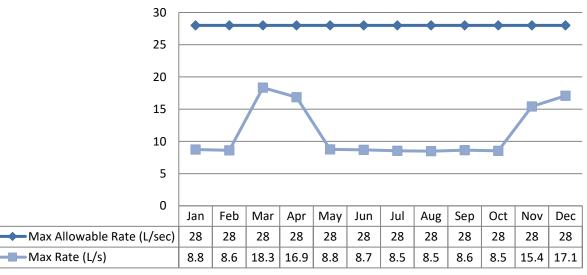
#### Total Monthly Flows (m³/d)

Max Allowable PTTW - Well #4



#### Monthly Rated Flows (L/s)

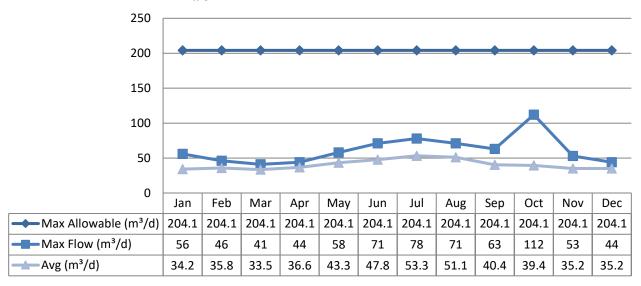
Max allowable rate - PTTW - Well #4



Note: All spikes are reviewed for compliance.

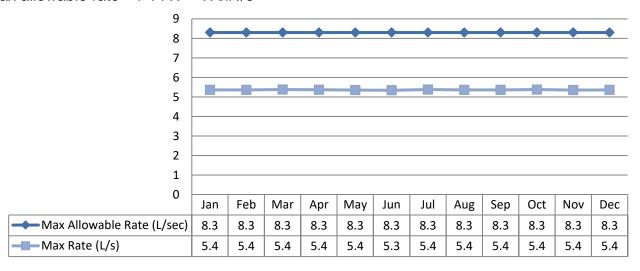
#### Total Monthly Flows (m³/d)

Max Allowable PTTW - Well #5



#### Monthly Rated Flows (L/s)

Max allowable rate - PTTW - Well #5



#### **Treated Water Flows**

The Treated Water flows are regulated under the Municipal Licence. The average water consumption for the Bayshore Village Drinking Water System during 2022 was: 145 m³/day.

#### Bayshore Village Drinking Water System Historical Demands

Year	Number of Connections	Average Daily Demand (m³)	Maximum Daily Demand (m³/day)	Rated Capacity	Per Capit Consump (L/p/day) Average	
2012	318	155	318	1244	188	384
2013	319	150	355	1244	195	370
2014	319	161	307	1244	195	370
2015	320	174	286	1244	209	344
2016	322	170	332	1244	203	397
2017	328	152	238	1244	178	279
2018	335	150	316	1244	172	362
2019	340	133	277	1244	157	313
2020	342	147	316	1244	165	355
2021	342	148	276	1244	166	310
2022	348	145	287	1244	160	317
3 Year Averag	je/Max	147	316	1244	162	355

<sup>\*</sup>Based on 2.6 people per dwelling

Note: Excluding pipe leaks/breaks & system flushing

Note: This calculation was completed based on current connections in the system, growth within the drinking water system has not been considered.

#### **System Reserve Capacity**

In accordance with the MECP Procedure D-5-1, the reserve capacity is calculated by the following formula:

Reserve Capacity= Design Flow- Committed Flow

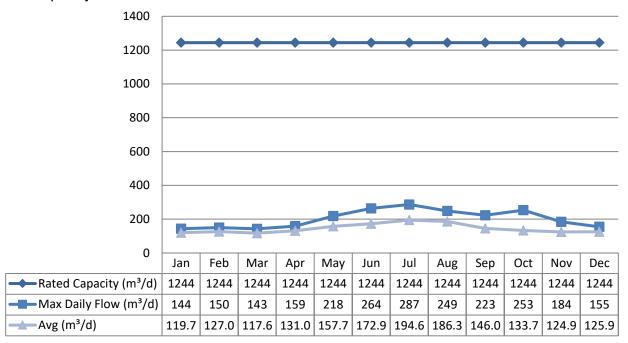
Design flow is the maximum permissible flow approved by the MDWL and/or PTTW. Bayshore Village Water Works maximum daily rated capacity is 1244 m³/day.

The committed flow is the total expected water demand from the existing and proposed connections based on the previous three years of data. The committed number of service connections is: 382.The three-year (2020-2022) maximum per capita water consumption is: 355 L/p/day. At this water consumption rate, the committed flow is: 353 m³/day.

As a result, the calculated reserve capacity is: 891 m³/day.

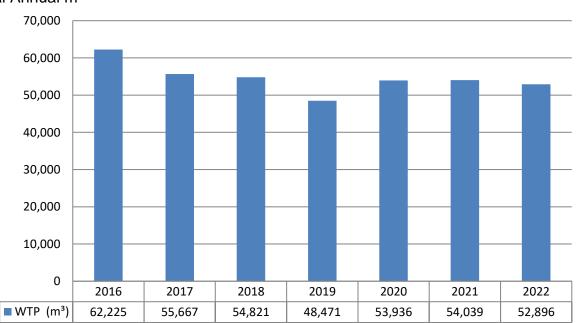
#### Monthly Rated Flows

#### Rated Capacity - MDWL



#### Annual Total Flow Comparison

#### Total Annual m<sup>3</sup>



#### **Regulatory Sample Results Summary**

#### Microbiological Testing

	No. of Samples Collected	Range of E. Coli Results		Range of Total Coliform Results		Range of HPC Results	
		Min	Max	Min	Max	Min	Max
Raw Well 3	52	0	0	0	0		
Raw Well 4	52	0	0	0	0		
Raw Well 5	52	0	0	0	0		
Treated	52	0	0	0	0	0	5
Distribution	104	0	0	0	0	0	4

#### **Operational Testing**

	No. of	Range o	f Results
	Samples	Minimum	Maximum
	Collected		
Turbidity Well 3 (NTU)	14	0.16	0.48
Turbidity Well 4 (NTU)	14	0.17	0.45
Turbidity Well 5 (NTU)	14	0.19	0.46
Turbidity – Treated (NTU)	8760	0.20	2.03
Treated Water Chlorine (mg/L)	8760	0.00	2.58
Distribution Water Chlorine (mg/L)	365	0.17	1.83
Fluoride (If the DWS provides fluoridation)	N/A	N/A	N/A

**Note:** Record the unit of measure if it is **not** milligrams per litre.

**Note:** For continuous monitors 8760 is used as the number of samples. Spikes recorded by on-line instrumentation were a result of air bubbles and various maintenance/calibration activities. All spikes are reviewed for compliance with O. Reg. 170/03.

#### **Inorganic Parameters**

These parameters are tested as a requirement under O. Reg. 170/03. Sodium and Fluoride are required to be tested every 5 years. Nitrate and Nitrite are tested quarterly and the metals are tested annually as required under O. Reg. 170/03. In the event any of the parameters exceed half of the maximum allowable concentration the parameter is required to be sampled quarterly.

- MAC = Maximum Allowable Concentration as per O. Reg. 169/03
- MDL = Method Detection Limit

	Sample Date	Sample	MAC	Exceedances	
	(yyyy/mm/dd)	Result		MAC	1/2 MAC
Treated Water					
Antimony: Sb (ug/L) - TW	2022/08/03	<mdl 0.6<="" td=""><td>6.0</td><td>No</td><td>No</td></mdl>	6.0	No	No
Arsenic: As (ug/L) - TW	2022/08/03	<mdl 0.2<="" td=""><td>10.0</td><td>No</td><td>No</td></mdl>	10.0	No	No
Barium: Ba (ug/L) - TW	2022/08/03	240	1000.0	No	No
Boron: B (ug/L) - TW	2022/08/03	143	5000.0	No	No
Cadmium: Cd (ug/L) - TW	2022/08/03	0.015	5.0	No	No
Chromium: Cr (ug/L) - TW	2022/08/03	0.23	50.0	No	No
Mercury: Hg (ug/L) - TW	2022/08/03	<mdl 0.01<="" td=""><td>1.0</td><td>No</td><td>No</td></mdl>	1.0	No	No
Selenium: Se (ug/L) - TW	2022/08/03	0.44	50.0	No	No
Uranium: U (ug/L) - TW	2022/08/03	0.072	20.0	No	No
Additional Inorganics					
Fluoride (mg/L) - TW	2022/08/03	0.37	1.5	No	No
Nitrite (mg/L) - TW	2022/02/09	<mdl< td=""><td>1.0</td><td>No</td><td>No</td></mdl<>	1.0	No	No
		0.003			
Nitrite (mg/L) - TW	2022/05/02	<mdl< td=""><td>1.0</td><td>No</td><td>No</td></mdl<>	1.0	No	No
		0.003			
Nitrite (mg/L) - TW	2022/08/03	<mdl< td=""><td>1.0</td><td>No</td><td>No</td></mdl<>	1.0	No	No
Nicita (a.e./L) TM	0000/44/07	0.003	4.0	N.I.	NI.
Nitrite (mg/L) - TW	2022/11/07	<mdl< td=""><td>1.0</td><td>No</td><td>No</td></mdl<>	1.0	No	No
Nitroto (mg/L) T\//	2022/02/09	0.003	10.0	No	No
Nitrate (mg/L) - TW	2022/02/09	0.01	10.0	No	No
Nitrate (mg/L) - TW				_	
Nitrate (mg/L) - TW	2022/08/03	0.012	10.0	No	No
Nitrate (mg/L) - TW	2022/11/07	0.017	10.0	No	No
Sodium: Na (mg/L) - TW	2020/08/12	30.1	20*	Yes	Yes
Sodium: Na (mg/L) - TW	2020/08/24	28.0	20*	Yes	Yes

<sup>\*</sup>There is no "MAC" for Sodium. The aesthetic objective for sodium in drinking water is 200 mg/L. The local Medical Officer of Health should be notified when the sodium concentration exceeds 20 mg/L so that this information may be communicated to local physicians for their use with patients on sodium restricted diets.

#### Schedule 15 Sampling:

The Schedule 15 Sampling is required under O. Reg. 170/03. This system is under

reduced sampling. No plumbing samples were collected.

Distribution System	Number of Samples	Range of Results Minimum	Range of Results Maximum	MAC (ug/L)	Number of Exceedances
Alkalinity (mg/L)	4	273	300	N/A	N/A
pH	4	7.7	8.0	N/A	N/A
Lead (ug/l)	4	0.05	0.4	10	0

Note: Samples shown above are reflective of the 2022 lead sampling period.

#### **Organic Parameters**

These parameters are tested every 3 years as a requirement under O.Reg 170/03. In the event any of the parameters exceed half of the maximum allowable concentration

the parameter is required to be sampled quarterly.

the parameter is required to be sample	Sample Date	Sample		Number of Exceedances	
	(yyyy/mm/dd)	Result	MAC	MAC	1/2 MAC
Treated Water					
Alachlor (ug/L) - TW	2022/08/03	<mdl 0.02<="" td=""><td>5.00</td><td>No</td><td>No</td></mdl>	5.00	No	No
Atrazine + N-dealkylated metabolites (ug/L) - TW	2022/08/03	<mdl 0.01<="" td=""><td>5.00</td><td>No</td><td>No</td></mdl>	5.00	No	No
Azinphos-methyl (ug/L) - TW	2022/08/03	<mdl 0.05<="" td=""><td>20.00</td><td>No</td><td>No</td></mdl>	20.00	No	No
Benzene (ug/L) - TW	2022/08/03	<mdl 0.32<="" td=""><td>1.00</td><td>No</td><td>No</td></mdl>	1.00	No	No
Benzo(a)pyrene (ug/L) - TW	2022/08/03	<mdl 0.004</mdl 	0.01	No	No
Bromoxynil (ug/L) - TW	2022/08/03	<mdl 0.33<="" td=""><td>5.00</td><td>No</td><td>No</td></mdl>	5.00	No	No
Carbaryl (ug/L) - TW	2022/08/03	<mdl 0.05<="" td=""><td>90.00</td><td>No</td><td>No</td></mdl>	90.00	No	No
Carbofuran (ug/L) - TW	2022/08/03	<mdl 0.01<="" td=""><td>90.00</td><td>No</td><td>No</td></mdl>	90.00	No	No
Carbon Tetrachloride (ug/L) - TW	2022/08/03	<mdl 0.17<="" td=""><td>2.00</td><td>No</td><td>No</td></mdl>	2.00	No	No
Chlorpyrifos (ug/L) - TW	2022/08/03	<mdl 0.02<="" td=""><td>90.00</td><td>No</td><td>No</td></mdl>	90.00	No	No
Diazinon (ug/L) - TW	2022/08/03	<mdl 0.02<="" td=""><td>20.00</td><td>No</td><td>No</td></mdl>	20.00	No	No
Dicamba (ug/L) - TW	2022/08/03	<mdl 0.20<="" td=""><td>120.00</td><td>No</td><td>No</td></mdl>	120.00	No	No
1,2-Dichlorobenzene (ug/L) - TW	2022/08/03	<mdl 0.41<="" td=""><td>200.00</td><td>No</td><td>No</td></mdl>	200.00	No	No
1,4-Dichlorobenzene (ug/L) - TW	2022/08/03	<mdl 0.36<="" td=""><td>5.00</td><td>No</td><td>No</td></mdl>	5.00	No	No
1,2-Dichloroethane (ug/L) - TW	2022/08/03	<mdl 0.35<="" td=""><td>5.00</td><td>No</td><td>No</td></mdl>	5.00	No	No
1,1-Dichloroethylene (ug/L) - TW	2022/08/03	<mdl 0.33<="" td=""><td>14.00</td><td>No</td><td>No</td></mdl>	14.00	No	No
Dichloromethane (Methylene Chloride) (ug/L) - TW	2022/08/03	<mdl 0.35<="" td=""><td>50.00</td><td>No</td><td>No</td></mdl>	50.00	No	No
2,4-Dichlorophenol (ug/L) - TW	2022/08/03	<mdl 0.15<="" td=""><td>900.00</td><td>No</td><td>No</td></mdl>	900.00	No	No
2,4-Dichlorophenoxy acetic acid (2,4-D) (ug/L) - TW	2022/08/03	<mdl 0.19<="" td=""><td>100.00</td><td>No</td><td>No</td></mdl>	100.00	No	No
Diclofop-methyl (ug/L) - TW	2022/08/03	<mdl 0.4<="" td=""><td>9.00</td><td>No</td><td>No</td></mdl>	9.00	No	No
Dimethoate (ug/L) - TW	2022/08/03	<mdl 0.06<="" td=""><td>20.00</td><td>No</td><td>No</td></mdl>	20.00	No	No
Diquat (ug/L) - TW	2022/08/03	<mdl 1.0<="" td=""><td>70.00</td><td>No</td><td>No</td></mdl>	70.00	No	No
Diuron (ug/L) - TW	2022/08/03	<mdl 0.03<="" td=""><td>150.00</td><td>No</td><td>No</td></mdl>	150.00	No	No
Glyphosate (ug/L) - TW	2022/08/03	<mdl 1.0<="" td=""><td>280.00</td><td>No</td><td>No</td></mdl>	280.00	No	No
Malathion (ug/L) - TW	2022/08/03	<mdl 0.02<="" td=""><td>190.00</td><td>No</td><td>No</td></mdl>	190.00	No	No
Metolachlor (ug/L) - TW	2022/08/03	<mdl 0.01<="" td=""><td>50.00</td><td>No</td><td>No</td></mdl>	50.00	No	No
Metribuzin (ug/L) - TW	2022/08/03	<mdl 0.02<="" td=""><td>80.00</td><td>No</td><td>No</td></mdl>	80.00	No	No
Monochlorobenzene (Chlorobenzene) (ug/L) - TW	2022/08/03	<mdl 0.3<="" td=""><td>80.00</td><td>No</td><td>No</td></mdl>	80.00	No	No
Paraquat (ug/L) - TW	2022/08/03	<mdl 1.0<="" td=""><td>10.00</td><td>No</td><td>No</td></mdl>	10.00	No	No
PCB (ug/L) - TW	2022/08/03	<mdl 0.04<="" td=""><td>3.00</td><td>No</td><td>No</td></mdl>	3.00	No	No

	Sample Date	Sample	MAC	Number of Exceedances	
	(yyyy/mm/dd)	Result	IVIAC	MAC	1/2 MAC
Pentachlorophenol (ug/L) - TW	2022/08/03	<mdl 0.15<="" td=""><td>60.00</td><td>No</td><td>No</td></mdl>	60.00	No	No
Phorate (ug/L) - TW	2022/08/03	<mdl 0.01<="" td=""><td>2.00</td><td>No</td><td>No</td></mdl>	2.00	No	No
Picloram (ug/L) - TW	2022/08/03	<mdl 1.0<="" td=""><td>190.00</td><td>No</td><td>No</td></mdl>	190.00	No	No
Prometryne (ug/L) - TW	2022/08/03	<mdl 0.03<="" td=""><td>1.00</td><td>No</td><td>No</td></mdl>	1.00	No	No
Simazine (ug/L) - TW	2022/08/03	<mdl 0.01<="" td=""><td>10.00</td><td>No</td><td>No</td></mdl>	10.00	No	No
Terbufos (ug/L) - TW	2022/08/03	<mdl 0.01<="" td=""><td>1.00</td><td>No</td><td>No</td></mdl>	1.00	No	No
Tetrachloroethylene (ug/L) - TW	2022/08/03	<mdl 0.35<="" td=""><td>10.00</td><td>No</td><td>No</td></mdl>	10.00	No	No
2,3,4,6-Tetrachlorophenol (ug/L) - TW	2022/08/03	<mdl 0.2<="" td=""><td>100.00</td><td>No</td><td>No</td></mdl>	100.00	No	No
Triallate (ug/L) - TW	2022/08/03	<mdl 0.01<="" td=""><td>230.00</td><td>No</td><td>No</td></mdl>	230.00	No	No
Trichloroethylene (ug/L) - TW	2022/08/03	<mdl 0.44<="" td=""><td>5.00</td><td>No</td><td>No</td></mdl>	5.00	No	No
2,4,6-Trichlorophenol (ug/L) - TW	2022/08/03	<mdl 0.25<="" td=""><td>5.00</td><td>No</td><td>No</td></mdl>	5.00	No	No
2-Methyl-4chlorophenoxyacetic Acid (MCPA) (ug/L)- TW	2022/08/03	<mdl 0.12<="" td=""><td>100</td><td>No</td><td>No</td></mdl>	100	No	No
Trifluratlin (ug/L) - TW	2022/08/03	<mdl 0.02<="" td=""><td>45.0</td><td>No</td><td>No</td></mdl>	45.0	No	No
Vinyl Chloride (ug/L) - TW	2022/08/03	<mdl 0.17<="" td=""><td>1.00</td><td>No</td><td>No</td></mdl>	1.00	No	No
Distribution Water					
Trihalomethane: Total (ug/L) Annual Average - DW	2022	33.5	100	No	No
HAA Total (ug/L) Annual Average - DW	2022	6.6	80	No	No

MAC = Maximum Allowable Concentration as per O. Reg. 169/03

MDL = Method Detection Limit

#### **Additional Legislated Samples**

Date of legal instrument issued	Parameter	Date Sampled	Result	Unit of Measure
No additional legis	slated samples requ	ired.		

<u>Inorganic or Organic Parameter Exceedances</u>
List any Inorganic or Organic parameter(s) that exceeded half the standard prescribed in Schedule 2 of Ontario Drinking Water Quality Standards.

Parameter	Result Value	Unit of Measure	Date of Sample
No exceedances.			

# Major Maintenance Summary incurred to install, repair or replace required equipment

Item #	Description
1	Electrical short on highlift pump 6
2	Repair leaking hydrant
3	New chemical pumps and control panels
4	Repair highlift 5 motor
5	Swab Distribution system

## Appendix A

#### WTRS Data Submission Confirmation

