

# 2021 BUDGET

PRESENTED: NOVEMBER 2, 2020

TO BE APPROVED ON: DECEMBER 14, 2020

#### **Table of Contents**

Background	3
Budget highlights	4
Tax Increases VS Reserve Balances	6
Surplus and Reserve	7
2021 Operating Expense Breakdown	8
Salaries and Wages by Department	10
Contracted Services by Department	12
2021 Capital Cost Breakdown(By Dept.)	13
Other Capital project highlights	14
Budget Summary	16
Council Budget	18
Administration Budget	19
Fire Budget	20
Building Budget	21
Planning Budget	22
Economic Development Budget	23
Roads Budget	24
By-Law Budget	28
Recreation Budget	29
Environmental Budget	30
Community Policing	32
Medical Centre	33
LCPW	34
Community Centres	36
Library	41

# Background

The municipal budget is a key planning document that provides a foundation to deliver municipal services.

Operating and capital expenditures are funded by revenue received from users fees, service charges, grants, property taxes and reserves. Property tax revenue represents approximately 61% of revenue in 2020 and 50% of revenue in 2021.

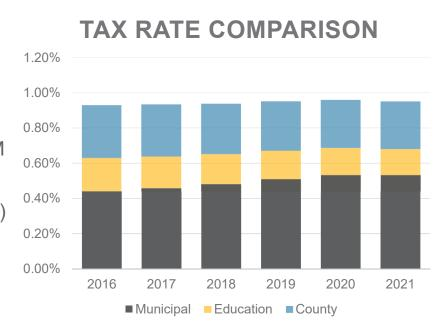
Budget and tax rate information related to the County of Simcoe and the related School Boards are not included in the municipal budget as they have no impact on the municipal tax rate. It is the responsibility of the Township of Ramara to collect taxes on behalf of the County and School Boards. The rates from both the County and School boards (Province of Ontario) will be released early in 2021.

# Budget highlights

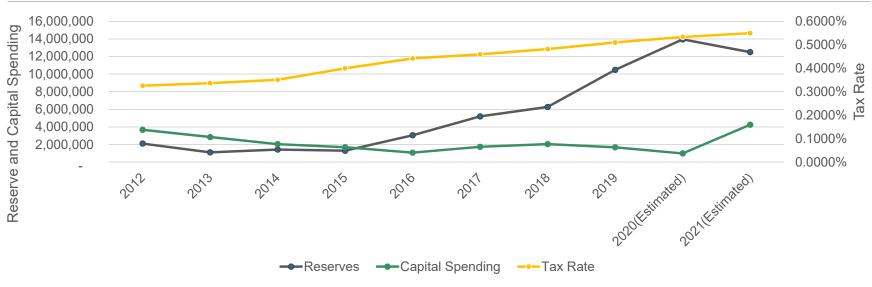
- For every \$100,000 in assessment, the tax rate increase is **\$0.00** or **0%** on the municipal portion only.
- For every \$100,000 in assessment for the combine rate, the tax rate decrease is **-\$10.61** or **-1.11%.** This rate would include the municipal, county, and school tax rates.
- Please note that the education and county rates are estimated based on the past 3 years. The decrease/ increase could be higher or lower then calculated.
- The assessment values used are for the 2021 taxation year. However, these numbers have not yet been finalized by MPAC, meaning the values could change.
- In 2021, assessment values will remain the same as 2020. The only increase will come from new construction.

# **Budget highlights**

- Total raised by taxes for 2021 will be \$12,828,394 compared to \$12,987,031 in 2020
- Total increase in capital expenses 56% or \$3.2M (18.39% or \$1.1M less carryforward from 2020)
- Total increase in operating expenses 10.66% or \$1.58M
- Overall increase in budgeted expenses of 18.8% or \$4.80M (11.91% or \$2.65M with carryforward from 2020)
- Increase in non-tax revenue of \$3.85M mainly from reserves
- \$4.31M in reserves will be utilized for purchase of capital in 2021(\$2.15M from roads not completed in 2020 and \$550K for Fire rescue vehicle)



## Tax Increases vs Reserve Balances



RESERVE BLANCES						
2018 2019 2020(Estimated) 2021(Estimated)						
\$6.3M \$10.4M \$13.9M \$11.5M						

# Surplus and Reserves

#### **ESTIMATED YEAR-END CARRYOVER**

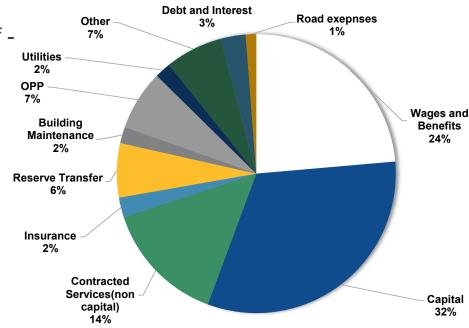
Department	Estimated 2020 Carryover (\$)
Admin	200,000
Fire	30,000
Works	2,450,000
Environmental	300,000
Recreation	-
Other	100,000
Total	3,080,000

#### ESTIMATED RESERVE BREAKDOWN DEC 31 2020

Reserve	Description	Estimated year end Amount (\$)
Working Capital	Funds used to meet immediate obligations to avoid tax rate spikes	3,800,000
Contingency	Funds used to meet immediate obligations to avoid tax rate spikes	65,000
Rate Stabilization	Funds used when preparing a budget to avoid large tax rate increases	645,000
Modernization	Modernization funding to be utilized to expand internet services	680,000
Capital	Funds for capital projects	7,220,000
Other	Water, Library, LCPW, trails, and other	1,535,000
Total		13,945,000

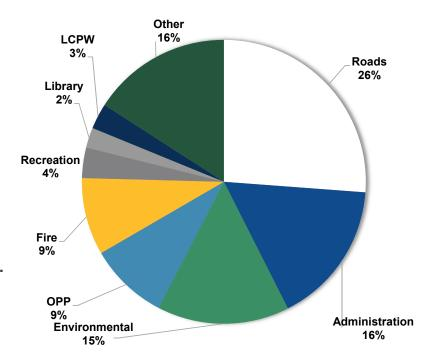
# 2021 Expense Breakdown

- Cost of living increase on all salaries and wages of 0%. Total decrease in wages of -8.23%
- Decrease in OPP costs of -4.60% (85K)
- Reserve transfers decreased by -9% (159K)
- Contracted services increase by 18% (\$1.12M) – Mainly due to new OWCA contract
- Insurance increased by 15%(75K), 2020 actuals were over budget

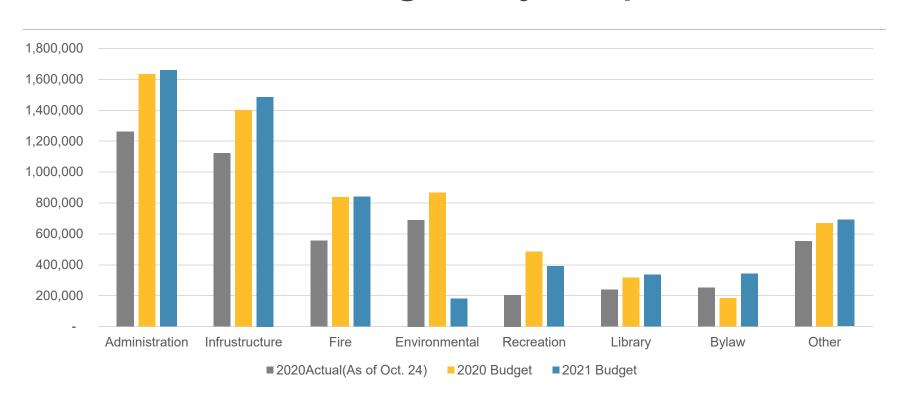


## 2021 Operating Cost Breakdown(By Dept.)

- Increase in Road cost of 9%(413K)
- Decrease in Fire budget of 22%(48K) –
   due to a reduction in reserve transfers
- Increase in Building budget of 5% (20K)
- Increase in Bylaw costs 26%(82K)
- Decrease in LCPW -12%(66K)
- Decrease in Recreation cost -9%(46K)
- Library grant to remain the same as 2020.
   Increase in expenses will be funded from reserves



# Salaries and Wages by Department

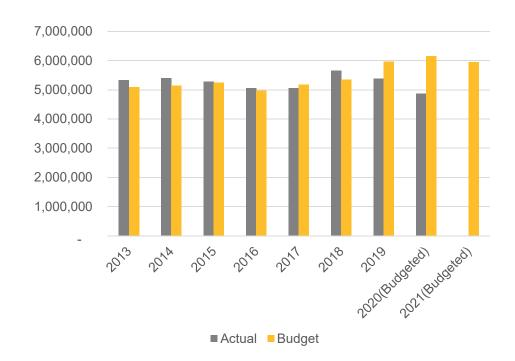


# Salary and Wages

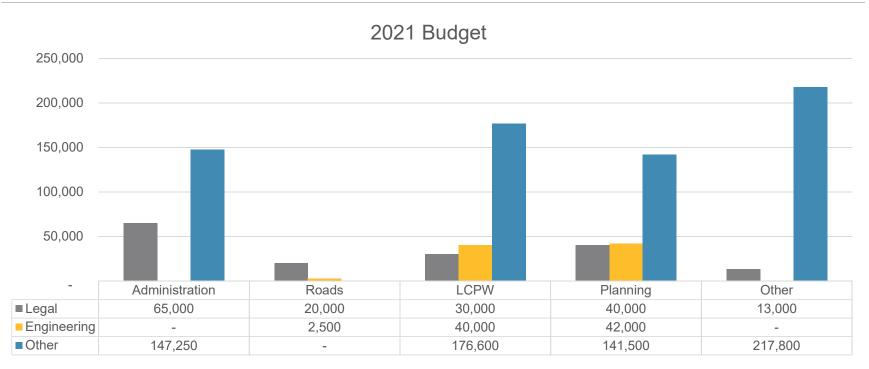
#### Increase estimated at 0% for cost of living increase

#### Current year changes:

- By-law Manager added
- By-law students will be hired in the summer
- Heavy Equipment Operator will be hired
- Septic Re-Inspection position eliminated
- Building Administrative Assistant added
- Decrease of \$440k salary cost for 2021 or 6.8%
- Resource Manager added to Infrastructure Department
- Large reduction of wages in the Environmental Department, this reduction is offset by contracted services increasing

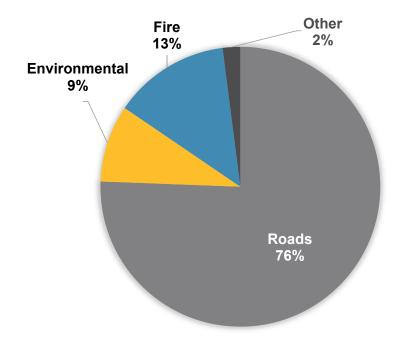


# Contracted Services (Excluding Construction Contracts)



# 2021 Capital Cost Breakdown (By Dept.)

- Increase in Roads capital costs by 80%
  - \$2.15M deferred from 2020
  - 26% increase not including prior year capital
  - Total of 7.3M Capital and maintenance work planned
- Increase in Fire capital by 5%(61% with rescue)
  - 550K from reserves to purchase new rescue truck
- Decrease in Enviro. Capital by 8.97% or \$83K
- Budgeted equipment purchase:
  - 1 Grader (380K) and grade all (400K)
  - 1 Brusher(development charges 200K)
  - 1 Fire Rescue Vehicle(550K)
  - 1 Fire ATV and Rescue Pickup (94K)
  - 1 Marine Rescue Boat(125K)



Other Capital project highlights

Project	Dept.	Description	<b>Budgeted Cost</b>
Water meter tower Reader	Infra.	Township will be building a tower to continuality read and monitor residential water meters(funded from 2020 reserves)	\$175,000
Capital asset managemen software	t Admin	The Township will upgrade Citywide software. This will assist with asset management, work orders, and will enhance our GIS	\$70,000
Ramara Rd 47	Infra.	Reconstruct and pave 5.3KM of Ramara Rd 47	\$1,700,000
Bridge work	Infra.	Rebuild Pinetree and Poplar piers. Reconstruct Con 9 box culvert(\$1.065M from 2020)	\$1,265,000
Canal road	Infra.	SAMI and hotmix 3.26KM of Canal road	\$575,000
Lakeshore Drive	Infra.	Reconstruct and hi-float 1.4KM of Lakeshore Drive. \$214K from 2020.	\$414,000
Lift station 4 Repair	Enviro.	Lift station 4 rails and base repair	\$85,000
Replace sand filters	Enviro.	Replace green sand filters and Davy Drive and Park Lane	\$120,000
Lagoon City Plant	Enviro.	New electrical panal, digester roof, side aerator and float system	\$117,000

# Projects removed from 2021

Project	Dept.	Description	<b>Budgeted Cost</b>
Fire station 1 renos.	Fire	Gear wash station and addition to station 1	\$100,000
Fire Prevention	Fire	Part time fire prevention officer	\$40,000
Fairgrounds Rd	Roads	Portion of Fairgrounds Road between McArthur Sideroad to Rama- Dalton Boundary	\$95,000
Lakeshore Drive	Roads	Concession Rd A to Con 1 – Reconstruct and Highfloat	\$200,000
Longfordmills Road	Roads	Rama Road 0.9KM east – Reconstruct and Highfloat	\$145,000
Joyland	Roads	McRae Park Road to end of road – Reconstruct	\$30,000
Ramara Rd 47	Roads	Con 2 to Con 3 and Con 3 to Simcoe - Reconstruct and Hotmix	\$900,000
Con 13 Railway	Roads	Re-align Railway with road	\$570,000
BlueBird	Roads	Sheba Drive to Airport Rd – Raise and Widen	\$900,000
Winchester	Roads	Patricia Drive to Tivnon – Re-construct and hotmix	\$40,000
Total			\$3,020,000

## 2021 Budget Summary

Department	2021 BUDGE	T TOTALS	2020 BUDGET			% Change	
	_	_		_	Expense	% of	
	Revenues	Expenses	Revenues	Expenses	Increase	budget	
Council	0	316,544	0	362,703	-12.73%	1.17%	
Admin	(2,400,800)	4,897,805	(2,081,800)	4,989,376	-1.84%	18.11%	
Fire	(820,100)	2,571,084	(281,100)	2,249,683	14.29%	9.51%	
Building	(296,500)	440,176	(391,500)	528,536	-16.72%	1.63%	
Planning	(605,500)	494,303	(311,500)	534,665	-7.55%	1.83%	
Ec D	0	70,000	(79,725)	79,725	-12.20%	0.26%	
Roads	(4,603,300)	12,236,173	(1,711,500)	8,479,395	44.30%	45.25%	
Rec	(118,500)	483,683	(178,600)	550,197	-12.09%	1.79%	
Bylaw/K9	(117,000)	412,428	(197,500)	319,558	29.06%	1.53%	
Environmenta	(3,561,320)	3,561,319	(3,193,985)	3,193,985	11.50%	13.17%	
Comm Policin	(4,150)	4,150	(3,750)	3,750	10.67%	0.02%	
Medical Centr	(35,000)	26,700	(53,000)	27,000	-1.11%	0.10%	
LCPW	(964,311)	964,311	(1,028,993)	1,028,598	-6.25%	3.57%	
Udney CC	(23,700)	23,700	(34,400)	34,200	-30.70%	0.09%	
Longford CC	(17,700)	1 <i>7,</i> 700	(26,550)	25,530	-30.67%	0.07%	
Atherley CC	(8,200)	4,755	(8,800)	4,195	13.35%	0.02%	
Brechin CC	(16,400)	16,400	(20,475)	20,475	-19.90%	0.06%	
Brechin & Bey	(24,000)	24,000	(20,000)	20,000	20.00%	0.09%	
Wall of Fame	0	0	(250)	250	-100.00%	0.00%	
Library	(478,251)	478,251	(455,512)	455,512	4.99%	1.77%	
	/1 / 00 / 700:	07.0.40.405	(10.070.0.(0)	00.007.000	100/0/	1000/	
TOTAL	(14,094,732)	27,043,481	(10,078,940)	22,907,333	18.06%	100%	

## 2021 Budget Summary

Budget Summary	2020 Actual	2020 Budget	2021 Budget
Fixed Costs			
Wages and Benefits	4,874,053	6,389,563	5,948,274
Other	1,287,088	1,663,669	2,200,980
Supplies	21 <i>7,</i> 866	274,915	80,750
Insurance	547,779	497,060	<i>572,</i> 718
<b>Building Maintenance</b>	247,691	492,200	622,700
OPP	1,361,595	1,836,021	1,750,849
Contracted Services	1,442,904	2,472,605	3,602,344
Utilities	334,953	453,000	472,400
Legal	87,954	210,000	168,000
Vehicle Costs	64,408	289,206	274,975
Debt and Interest	<i>7,</i> 290	725,805	720,310
Fuel	103,109	150,300	149,800
Total Fixed Costs	10,576,690	15,454,344	16,564,100
Budgeted Reserve Tran	sfers		
To Reserves	1,687,271	1,741,911	1,582,783
From Reserves	(1,931,095)	(1,701,291)	(4,313,306)
Total	(243,824)	40,620	(2,730,523)
Capital			
Works	747,589	3,975,153	6,752,058
Fire	103,430	74,175	881,000
Admin	36,760	62,100	78,000
Recreation	5 <b>,</b> 951	33,300	38,000
Environmental	453,268	925,000	632,000
Other	94,084	641,350	554,790
Total Capital	1,441,081	5,711,078	8,935,848
Total Budget	13,705,042	22,907,333	27,082,731
Total Taxes Per 100K		\$ 960	\$ 949
Tax Rate		0.533202%	0.533195%
Tax Rate Increase(Mun	nicipal)		-0.001%
Tax Rate Increase(Com	nbine)		-1.105%

#### 2021 Council Budget

Council Budget Revenue	2020 Budget	2020 Actual	2021 Proposed budget
Reserves	0	0	0
Revenue Total	0	0	0
Revenue Tolai			
Expense			
Capital	72,000	31,252	5,000
Insurance	5,000	5,754	6,100
Materials	4,850	3,085	4,750
Other	13,500	19 <b>,</b> 176	19,375
Reserves	18,500	18,500	18,500
Salary	221,753	150,106	241,719
Training/Mileage	26,000	8,103	20,000
Utilities	1,100	627	1,100
Expense Total	362,703	236,602	316,544
Grand Total	362,703	236,602	316,544

#### 2021 Admin Budget

		2020	2021 Proposed
Administration Budget	2020 Budget	Actual	budget
Revenue			
Development Charge	0	(1 <i>7,</i> 186)	0
Grant	(1,160,700)	(825,525)	(1,100,700)
Other	(416,100)	(470,130)	(790,100)
Tax Revenue	(505,000)	(214,769)	(510,000)
Revenue Sum	(2,081,800)	(1,527,611)	(2,400,800)
Expense			
Capital	62,100	36,760	78,000
Contracted services	337,700	200,786	342,200
Debt Payments	111,343	0	116,278
Insurance	94,000	89,933	95,000
Interest/ Bank charges	142,179	10,496	134,611
Materials	11 <i>5,</i> 700	62,152	113,500
Other	60,133	349	22,306
Reserves	307,007	307,007	332,900
Salary	1,411,931	1,111,948	1,434,199
Training/ Mileage	25,000	7,477	1 <i>5</i> ,000
Vehicle	3,120	1 <b>,</b> 8 <i>57</i>	2,820
Grants	489,000	468,311	460,141
OPP	1,836,021	1,361,595	1,750,849
Expense Sum	4,995,234	3,658,673	4,897,805
Grand Total	2,913,434	2,131,062	2,497,005

#### 2021 Fire Budget

			2021 Proposed
Fire Services Budget	2020 Budget	2020 Actual	budget
Revenue			
Revenue	(31,100)	(270)	(820,100)
Revenue Total	(31,100)	(270)	(820,100)
Expenses			
Admin Contracted Services	79,000	19,691	79,000
Admin Insurance	27,000	36,271	38,084
Admin Materials	<i>57,</i> 300	40,541	67,600
Admin Mileage/Training	50,000	6,421	25,000
Admin Wages	322,638	343,457	326,392
Disaster Relief	0	0	0
<b>Emergency Measures</b>	6,820	841	6,500
Fire Prevention	18,800	2,875	16,730
Radio	1 <i>7,</i> 900	14 <b>,</b> 714	1 <i>7,</i> 400
Station 1 Costs	42,000	29,728	43,500
Station 2 Costs	35,500	22,847	36,600
Station 3 Costs	22,300	1 <i>5,</i> 465	23,100
Training	60,000	24,872	60,000
Vehicles	91 <b>,</b> 750	80,486	96 <b>,</b> 1 <i>77</i>
Volunteer FF	461,500	165,608	462,000
Reserves	900,000	900,000	392,000
Expenses Total	2,192,508	1, <b>7</b> 03,81 <b>7</b>	1,690,084
Capital			
Vehicles	0.00	57,899.63	769,000.00
Misc Equipment	45,450.00	45,530.29	83,000.00
Station	7,000.00	0.00	6,000.00
Protective Gear	21,725.00	0.00	23,000.00
Capital Total	74,175.00	103,429.92	881,000.00
Curred Takel	0.025.502	1 00/ 07/	1 750 004
Grand Total	2,235,583	1,806,976	1,750,984

#### 2021 Building Budget

			2021 Proposed
Building	2020 Budget	2020 Actual	budget
Revenue			
Fees and Charges	(500)	0	(500)
Misc	0	(75)	(500)
Permits	(285,000)	(224,368)	(280,000)
Reserves	0	0	0
Septic Reinspection	(106,000)	(4,530)	(15,500)
Tax Revenue	(17,110)	(1 <i>7,</i> 110)	0
Revenue Total	(408,610)	(246,083)	(296,500)
Expense			
Building Contracted Insurance	7,000	8,384	10,000
<b>Building Contracted Services</b>	8,000	1,335	5,000
Building Materials	10,700	4,330	19,750
Building Other	1,800	4,247	1,000
Building Salary	344,735	318,862	352,413
Building Training	10,000	4,948	7,000
Building Vehicles	8,121	3,802	<i>7,</i> 513
Capital	40,000	305	12,000
Reserves	16,000	16,000	15,000
Septic Reinspection	64,600	<i>7</i> ,632	10,500
Expense Total	510,956	369,846	440,176
Grand Total	102,346	123,763	143,676

#### 2021 Planning Budget

Planning Budget	2020 Budget	2020 Actual	2021 Proposed budget
Revenue	3.0		
Fees and Charges	(123,000)	(162,212)	(163,000)
Industrial Park	(88,500)	0	(442,500)
Reserve	(100,000)	0	0
Tax Revenue	0	0	0
Revenue Total	(311,500)	(162,212)	(605,500)
Expense			
Capital	106,000	0	76,000
Contracted Services	137,200	39,990	107,200
External Billing	68,050	<i>7</i> 9,163	75,000
Insurance	9,900	8,481	9,900
Materials	4,500	2,930	4,200
Other	0	2,465	0
Reserves	0	0	0
Salary	199,015	1 <i>67,</i> 298	212,003
Training/Mileage	10,000	371	10,000
Expense Total	534,665	300,698	494,303
Grand Total	223,165	138,486	(111,197)

#### 2021 Economic Development Budget

ECONOMIC DEVELOPMENT			
Description	2020 Budget	2020 Actual	2021 Proposed budget
REVENUES			
ECON DEV - Cty Grant	(50,000)	-	-
RED - OMAFRA - Branding Grant	-	-	-
From Reserves	(29,725)	-	-
TOTAL REVENUES - ECONOMIC DEV.	(79,725)	-	-
EXPENSES			
Donations - Lake Country	20,000	20,000	20,000
ECON DEV - Wages	-	-	-
CPP	-	-	-
El	-	-	-
OMERS	-	-	-
EHT	-	-	-
Benefits	-	-	-
WSIB	-	-	-
Advertising	-	-	-
Conf/Train/Mileage/Meals	-	121	-
Contract Serv-Gen	59,725	67,673	50,000
Materials & Supplies	-	-	-
Atherley Narrows Feasability Study	-	-	-
To reserves	-	-	-
TOTAL EXPENSES - ECONOMIC DEV	79,725	87,795	70,000

## 2021 Roads Budget

Roads Budget(By Job)	2020 Budget	2020 Actual	2021 Proposed budget
Revenue			
Grants	(700,000)	(111,846)	(480,000)
Internal Charge	(530,000)	0	(632,300)
Misc	(46,500)	(15,552)	(18,000)
Reserves	(520,000)	(1,777,814)	(3,000,000)
User Fees	(165,000)	(55,667)	(420,000)
Mosquito Charge	(50,000)	(52,241)	(53,000)
Revenue Sum	(2,011,500)	(2,013,120)	(4,603,300)
Admin	930,213	833,525	1,003,761
Bridges/Culverts	134,636	37,814	140,354
Brush & Trees	118,788	60,160	153,415
Capital	4,060,153	747,589	7,152,058
Debris and Litter	18,758	12,368	18,789
Ditching	200,288	46,171	216,179
Dust Control	158,296	70,302	158,354
Flood Relief	17,099	3,121	17,118
Frost Heaves	159,394	31,001	165,590
Grading	238,788	93,558	238,943
Grass Mowing	21,439	9,274	19,724
Gravel Patch	293,394	396,507	389,472
Line Painting	20,688	1 <i>7</i> ,323	20,689
Mosquito Control	51,922	47,728	51,922
Parking Lots	23,037	11,639	23,736
Parks	1 <i>44,775</i>	74,738	165,711
Patrolling	9,099	593	8,118
Pavement Patch	353,788	86,020	521,769
Reserves	0	0	0
Safety Devices	101,152	83,440	121,260
Sanding	421,049	145,147	421,361
Shoulder Maintenance	63,296	2,487	53,354
Sidewalks	44,344	25,033	44,345
Steet Lights	35,000	22,907	35,000
Sweeping	99,318	<i>57,</i> 722	97,342
Vehicle	443,805	266,410	472,432
Winter Control - Plowing	309,084	111,330	309,297
Winter Patrol	43,791	28,658	43,908
Other	42,516	8,887	37,707
Drains	50,000	28,623	0
Works Yard	123,206	59,692	134,468
Expense Sum	8,731,113	3,419,765	12,236,173
Grand Total	6,719,613	1,406,645	7,632,873

## 2021 Roads Budget

			2021 Proposed
Roads Budget(by Expense)	2020 Budget	2020 Actual	budget
Revenue			
Grants	(700,000)	(111,846)	(480,000)
Internal Charge	(530,000)	0	(632,300)
Misc	(46,500)	(15,552)	(18,000)
Reserves	(520,000)	(1,777,814)	(3,000,000)
Tax Revenue	0	0	0
User Fees	(165,000)	(55,667)	(420,000)
Mosquito Charge	(50,000)	(52,241)	(53,000)
Revenue Total	(2,011,500)	(2,013,120)	(4,603,300)
Expense			
Contracted Services	1,385,500	<i>757,</i> 779	1,447,768
Insurance	198,160	163,202	196,432
Internal Charge	534,470	5,439	570,142
Maintenance	1,000	8,184	11,000
Materials	848,200	508,825	1,063,100
Other	23,801	13,033	24,300
Reserves	0	0	0
Salary	1,509,480	1,1 <i>5</i> 3,08 <i>7</i>	1,590,818
Training/ Mileage	29,515	12,942	37,800
Vehicle	140,835	49,685	142,755
(blank)	0	0	0
Expense Total	8,731,113	3,419,765	12,236,173
Grand Total	6,719,613	1,406,645	7,632,873

## **2021 Capital Infrastruture Proposal**

Priority	Project Name	FROM	то	LENGTH Desc	ription of Works	Cost	Suggested Cuts	Total for 2021 Budget	Notes
ROADS									
3	Bluebird	Sheba Drive	Airport Road	0.6 raise a	nd widen	900,000	900,000	0	
1	Canal Road	Sideroad 5	5	0.7 SAMI a	and hotmix	105,300		105,300	
1	Canal Road	Sideroad 5	5	0.7 SAMI	and hotmix	105,300		105,300	
1	Canal Road	Canal Road	White Elephant Bridge	0.16 SAMI a	and hotmix	18,000	0	18,000	
1	Canal Road	Sideroad 5	5	1.1 SAMI a	and hotmix	165,500		165,500	
1	Canal Road	Sideroad 5	Mara-Eldon Boundary	0.6 SAMI	and hotmix	62,500		62,500	
3	Fairgrounds Road	McArthur Sideroad	Rama-Dalton Boundary	3 recons	truct and hi-f	95,000	95,000	0	
2	Lakeshore Drive	Concession Road A	Con 1	1.4 recons	truct	140,000	140,000	0	
2	Lakeshore Drive	Concession Road A	Con 1	double	hi-float	60,458	60,458	0	
3	Longfordmills Road	Rama Road	Road	0.9 recons	truct	90,000	90,000	0	
3	Longfordmills Road	Rama Road	Road	pulveri	ze	4,282	4,282	0	
3	Longfordmills Road	Rama Road	Road	50 mm	hotmix	50,609	50,609	0	
2	Joyland	McRae Park Road	end	recons	truct	30,000	30,000	0	
1	Lowanda	Monck Road	end	slurry		10,000	10,000	0	
1	Patricia Drive	Winchester	Courtland	recon	and hifloat	80,000	0	80,000	
1	Ramara Road 47	Stephen Drive	Stone Gate	0.3 recon	and hotmix	150,000		150,000	
1	Ramara Road 47	Stephen Drive	Con A	2 recon	and hotmix	600,000		600,000	
1	Ramara Road 47	Con A	Con 1	1.3 recon	and hotmix	400,000		400,000	
1	Ramara Road 47	Con 1	Con 2	1.7 recon	and hotmix	550,000	550,000	0	
2	Ramara Road 47	Con 2	Con 3	1.3 recon	and hotmix	400,000	400,000	0	
2	Ramara Road 47	Con 3	Simcoe Road	1.6 recon	and hotmix	500,000	500,000	0	
2	Riverleigh Drive	CR 169	Poplar	recon	and hotmix	70,000	70,000	0	
3	Winchester	Patricia Drive	Tivnon	recon	and hotmix	40,000	40,000	0	
BRIDGES								0	
1	Pinetree			piers		100,000		100,000 €	estimate only - EXP currently inspecting
1	Poplar			piers		100,000		100,000 €	estimate only - EXP currently inspecting
3	shorewalls					5,000	5,000	0	
RAILWAY								0	
3	Con 13			realign	l .	570,000	570,000	0	
FACILITIES								0	
1	Overhead doors					20,000	10,000	10,000	
1	sand dome roof			reshin	gle	100,000		100,000	
EQUIPMENT									
3	second tractor brusher			new		200,000		200,000	
3	second spray patcher			new		50,000		50,000	
1	gradall			replace	ement	650,000	250,000	400,000 r	replace with lower cost excavator

## ROADS CAPITAL BUDGET 2020

Priority	Project Name	FROM	то	LENGTH	Description of Works	Cost	Suggested Cuts	Total for 2021 Budget	Notes
2	grader				replacement	380,000		380,000 1	0,000 hours
1	GPS for fire					20,000	20,000	0	
DRAINAGE								0	
1	Anderson Drainage					35,000		35,000	
1	Con 9 Drainage					35,000		35,000	
WATER								0	
1	Remote Reader			Coming fro	m enviro budget	140,000	140,000	140,000 C	Coming from enviro budget
1	Bulk Filling Station Ca	rd Reader		Coming fro	m enviro budget	20,000		20,000 re	eplacing 40 year old token system
OTHER								0	
2	Works small tools					20,000	10,000	10,000	
2	Two-way radios					5,000		5,000	
1	Computer/Tech					1,200		1,200 y	ard 1 computer
2	New Streetlight					5,000		5,000	
3	Laguna paved path	Simcoe	Poplar			30,000	30,000	0	
2	Council Contingency					50,000		50,000	
2	Park/parking improver	nents				150,000	50,000	100,000	
						7,313,148	4,025,349	3,427,800	

## 2021 Bylaw Budget

			2021 Proposed
Bylaw Budget	2020 Budget	2020 Actual	budget
Revenue			
Other	(23,000)	(18,400)	(22,000)
Grant	(15,000)	(3,313)	(15,000)
User Fees	(159,500)	(41,544)	(80,000)
Tax Revenue	-	-	-
Revenue Total	(197,500)	(63,257)	(117,000)
Expense			
Contracted Services	93,500	31,064	18,200
Contracted Serviecs	19,000	7,709	16,000
Insurance	8,000	6,074	6,000
Legal Fees	5,000	2,691	4,000
Materials	2,000	1,453	2,000
Other	2,500	520	2,800
Salary	183,338	174,452	344,758
Training/ Mileage	1,500	2,265	2,500
Vehicles	2,120	20	2,170
Expense Total	316,958	226,249	398,428
Capital			
Capital	2,600	2,975	14,000
Capital Total	2,600	2,975	14,000
Grand Total	122,058	165,967	295,428

## 2021 Recreation Budget

	0000 P. J. J.	0000 A	2021 Proposed
Recreation Budget Revenue	2020 Budget	2020 Actual	budget
Donations	0	(15,000)	0
Grant	0	(5,000)	0
Misc Revenue	(65,000)	333	(40,000)
Rent	(55,000)	(49,000)	(49,000)
Reserves	(20,000)	0	0
Seasonal Programs	(47,000)	(5,267)	(23,500)
Swimming	(6,000)	(53)	(3,000)
Trails revenue	(30,000)	(16,200)	(60,000)
Youth Committee	(5,600)	0	(3,000)
Revenue Total	(228,600)	(90,187)	(178,500)
		· · · · ·	
Expense			
Capital	33,300	5 <b>,</b> 951	38,000
Day Camp	88,033	3,834	83,033
RCC Building Maint	8,500	1,935	5,000
RCC Contracted Services	<i>5</i> 1 <b>,</b> 800	20,981	43,800
RCC Insurance	7,000	9 <b>,</b> 471	7,350
RCC Materials	3,500	995	3,000
RCC Other	4,450	328	4,450
RCC Salary	33,900	12,250	33,950
RCC Training	4,000	0	0
Rec Admin Contracted Services	0	1 <b>,</b> 577	0
Rec Admin Other	4,300	703	2,500
Rec Admin Training	0	1,10 <i>7</i>	0
Rec Admin Wages	219,292	128,253	163,759
Seasonal Programs	17,322	10,600	16,541
Swimming	10,600	0	5,800
Trails	30,000	38,704	67,000
Youth Committee	9,500	5,121	9,500
Expense Total	525,497	241,808	483,683
Grand Total	296,897	151,621	305,183

#### 2021 Environmental Budget

	2020		2021 Proposed
Environmental Services - Sub Debt	Budget	2020 Actual	budget
Revenue			
Interest Income (Brechin Sewer Of	(51,300)	0	(48,984)
Lake Simcoe	0	0	0
Misc Revenue	(85,075)	(946)	(54,306)
Penalty and Interest	(18,000)	(9,636)	(25,000)
Reserves	(322,089)	(30,000)	(326,000)
Sewer Charges	(1,379,745)	(1,066,223)	(1,462,229)
Solar Panels	(25,000)	(22,774)	(30,000)
Source Water Protection	(18,000)	0	0
Water Charges	(1,611,300)	(1,173,702)	(1,614,800)
Revenue Total	(3,510,509)	(2,303,281)	(3,561,320)
Expense			
Admin	534 <b>,</b> 561	515 <b>,</b> 483	245,829
Brechin Sewer Interest	194,076	0	188,198
Brechin Sewer Principal	98,013	0	103,891
Capital	925,000	397,170	632,001
Lake Simcoe Protection	24,640	0	3,696
Reserves	59,764	59,764	271,990
Solar Panels	1,200	0	1,200
Source Water Protection	12,320	0	12,410
Vehicle Costs	20,891	3,833	11 <b>,</b> 780
Wastewater Treatment	614,085	329,652	846,714
Wastwater Collection	208,820	85,864	83,500
Water Distribution	208,004	221,587	12,500
Water Tower	15,000	4,162	5,000
Water Treatment	569,700	371,129	1,142,611
Expense Total	3,486,074	1,988,643	3,561,320
Grand Total	(24,435)	(314,638)	0

#### 2021 Environmental Budget

			2021 Proposed
Environmental - Accounts	2020 Budget	2020 Actual	budget
Revenue			
Interest Income (Brechin Sewer Of	(51,300)	0	(48,984)
Lake Simcoe	0	0	0
Misc Revenue	(85,075)	(946)	(54,306)
Penalty and Interest	(18,000)	(9,636)	(25,000)
Reserves	(322,089)	(30,000)	(326,000)
Sewer Charges	(1,379,745)	(1,066,223)	(1,462,229)
Solar Panels	(25,000)	(22,774)	(30,000)
Source Water Protection	(18,000)	0	0
Water Charges	(1,611,300)	(1,173,702)	(1,614,800)
Revenue Total	(3,510,509)	(2,303,281)	(3,561,320)
Expense			
Brechin Sewer Interest	194,076	0	188,198
Brechin Sewer Principal	98,013	0	103,891
Capital - Other	850,000	394,016	632,001
Capital - Process and Control	<i>75</i> <b>,</b> 000	3,154	0
Contracted Services	583,200	486 <b>,</b> 21 <i>7</i>	1,822,694
Insurance	101,000	90,349	142,200
Interest	<i>77,</i> 948	0	74,199
Materials	271,120	194,016	29,500
Other	89 <b>,</b> 570	<i>37,</i> 210	0
Principal Debt	102,516	0	105,542
Reserves	59,764	59,764	271,990
Salary	904,475	<i>7</i> 13 <b>,</b> 690	179,325
Stormwater Ponds	30,000	84	0
Training/Mileage	28,500	6,311	0
Vehicle Costs	20,891	3,833	11,780
Expense Total	3,486,074	1,988,643	3,561,320
Grand Total	(24,435)	(314,638)	0

#### 2021 Comm. Policing Budget

COMMUNITY POLICING			
Description	2020 Budget	2020 Actual	2021 Proposed budget
REVENUES			
Investment Income	(80)	ı	(80)
Miscellaneous Revenue	-	ı	ı
Township Grant	(3,670)	(3,670)	(4,070)
From Bank or Reserves	-	ı	ı
TOTAL REVENUE	(3,750)	(3,670)	(4,150)
EXPENSES			
Printing & Advertising	200	-	-
Communications	1,400	1,104	1,400
Contract Serv-Gen	1,200	-	1,000
Insurance	300	59	100
Stationery	50	-	50
Misc - Speed board etc	-	-	-
9-1-1 Contracted Services	-	_	_
Communications	600	426	600
Rental Expense	_	412	1,000
TOTAL EXPENSES	3,750	2,002	4,150

#### 2021 Medical Centre Budget

Medical Centre			
			2021
	2020	2020	Proposed
Description	Budget	Actual	budget
REVENUES	-	-	-
From reserves	(18,000)	-	-
Medical Centre - Rent	(29,000)	(29,000)	(29,000)
Miscellaneous Revenue	(6,000)	(4,918)	(6,000)
TOTAL REVENUES	(53,000)	(33,918)	(35,000)
EXPENSES			
Doctor Recruitment Donation	-	-	-
Conf/Train/Mileage/Meals	500	-	-
Cont Serv Grounds	5,000	2,559	
Bldg Maint	5,000	678	5,000
Insurance	2,600	2,606	2,800
Legal	1,500	0	1,500
Taxes	3,700	0	3,700
Hydro	4,000	2,764	4,000
Heat Fuel-Propane	2,000	595	2,000
Water Usage	1,700	603	1,700
Misc	1,000	0	1,000
	27,000	9,804	26,700
CAPITAL			
Capital Medical Centre Office Equipment	_		_
Capital-Med Centre-Bldg Equipment	_	_	
Capital Mod Collino Diag Equipment	-	-	-
TOTAL EXPENSES	27,000	9,804	26,700

#### 2021 LCPW Budget

			2021 Proposed
LCPW - JOB	2020 Budget	2020 Actual	budget
Revenue			
Levy	(728,493)	(728,493)	(803,811)
Other	(500)	(532)	(500)
Reserves	(300,000)	0	(160,000)
Shorewall	0	0	0
Revenue Total	(1,028,993)	(729,024)	(964,311)
Expense			
Admin	137,116	<i>77,</i> 81 <i>7</i>	152,116
<b>Building Maintenannce</b>	13,300	1,183	13,300
Canal Maintenance	64,275	56,411	41,500
Capital	208,000	0	410,000
Ground Maintenance	122,688	43,487	62,688
Marine	3,275	5,858	5,656
Reserves	300,000	300,000	100,607
Vehicles	26,000	6,230	24,000
Weed Control	153,944	123,954	154,444
Expense Total	1,028,598	614,940	964,311
Grand Total	(394)	(114,085)	(0)

#### 2021 LCPW Budget

			0001 D
LCPW - BY EXPENSE	2020 Budget	2020 Actual	2021 Proposed budget
Revenue			
Levy	(728,493)	(728,493)	(803,811)
Other	(500)	(532)	(500)
Reserves	(300,000)	-	(160,000)
Shorewall	-	-	-
Revenue Total	(1,028,993)	(729,024)	(964,311)
Expense			
Contracted Services	350,400	223,859	277,900
Insurance	12,000	1 <i>7,</i> 795	20,000
Materials	3,500	650	3,000
Other	2,500	411	2,500
Reserves	300,000	300,000	100,607
Salary	123,998	64,067	124,604
Trailing/ Mileage/Meals	1,200	464	1,200
Vehicle	27,000	<i>7,</i> 693	24,500
Capital - Shorewall Repair	58,000	0	260,000
Capital - Marine Equipment	150,000	0	0
Expense Total	1,028,598	614,940	814,311
Grand Total	(394)	(114,085)	(150,000)

#### 2021 Udney CC Budget

UCC			
			2021
<b>5</b>	2020	2020	Proposed
Description	Budget	Actual	budget
REVENUES	(100)		(122)
UCC -Investment Income	(400)	-	(400)
UCC -Miscellaneous Revenue	(20,000)	-	(5,000)
UCC - From Reserves	-	-	(3,000)
UCC - Township Grant	(14,000)	(14,000)	(3,800)
UCC - Township Grant heat, hydr	-	-	(11,500)
TOTAL REVENUES - UCC	(34,400)	(14,000)	(23,700)
EXPENSES			
UCC-Communications	600	527	600
UCC-Contract Serv-Ground	2,000	0	2,000
UCC-Bldg Maint	3,000	3,169	3,500
UCC-Insurance	4,000	2,810	3,000
UCC-Program Material & Supplies	6,000	-	1,000
UCC-Hydro	3,500	2,413	3,500
UCC-Heat Fuel-Propane	3,500	1,251	3,500
UCC-Heat Fuel-Furnace Oil	1,500	871	1,500
UCC - Water Testing	600	344	600
UCC - To Reserves	-	-	-
TOTAL EXPENSES	24,700	11,386	19,200
Capital - IICC - Fallinment	9,500	_	4,500
Capital - UCC - Equipment	9,500	-	4,500
TOTAL EXPENSES - UCC	34,200	11,386	23,700
(Surplus)/ Deficit	(200)	(2,614)	-

#### 2021 Longford CC Budget

LCC			
			2021
	2020	2020	Proposed
Description	Budget	Actual	budget
REVENUES			
LCC-Investment Income	(250)	-	(300)
LCC -Miscellaneous Revenue	(16,000)	-	(7,000)
LCC - From Reserves	0	-	-
LCC - Township Grant	(10,299)	(10,300)	(10,400)
LCC - Township Grant Heat and Hydro	-	-	-
TOTAL REVENUES - LCC	(26,549)	(10,300)	(17,700)
EXPENSES			
LCC - Wages	1,400	180	100
LCC-Bank Serv Charge	30	-	35
LCC-Communications	500	390	475
LCC-Contract Serv-Gen	2,500	130	1,000
LCC-Contract Serv-Ground	500	-	500
LCC-Bldg Maint	5,500	1,199	2,500
LCC-Insurance	2,500	2,591	2,700
LCC-Program Material & Supplies	6,500	210	4,000
LCC-Hydro	2,600	2,144	2,600
LCC-Heat Fuel-Natural Gas	2,500	1,710	2,500
LCC - Water Testing	1,000	328	500
	25,530	8,882	16,910
CAPITAL			
Capital - LCC - Equipment	-	-	790
TOTAL EXPENSES - LCC	25,530	8,882	17,700

(Surplus)/ Deficit	(1,019)	(1,418)	-

## 2021 Atherly CC Budget

ACC			
			2021
	2020	2020	Proposed
Description	Budget	Actual	budget
REVENUES			
Misc Rev.	(1,500)	0	(1,500)
Township Grant	(5,500)	(5,500)	(5,500)
Township Grant Heat Hydro Ins	(1,800)	(1,800)	(1,200)
From Reserves	0	0	0
TOTAL REVENUES - ACC	(8,800)	(7,300)	(8,200)
EXPENSES	0	0	0
ACC-Bank Serv Charge	55	0	55
ACC-Contract Serv-Gen	640	800	800
ACC-Bldg Maint	300	0	300
ACC-Insurance	1,100	67	500
ACC - Playground Maintenance	1,000	0	1,000
ACC - Supplies	400	0	1,400
ACC-Hydro	700	495	700
ACC Misc - Geese Detterent	0	0	0
ACC - To Reserves	0	0	0
	4,195	1,362	4,755
CAPITAL			
ACC - Capital Equip	0	0	0
TOTAL EXPENSES - ACC	4,195	1,362	4,755

(Surplus)/ Deficit	(4,605)	(5,938)	(3,445)
--------------------	---------	---------	---------

#### 2021 Brechin CC Budget

BCC			
			2021
	2020	2020	Propos
Description	Budget	Actual	budge
REVENUES			
BCC - Township Grant	(8,000)	(5,500)	(10,0
BCC - Rent	(5,275)	0	(2)
BCC - Investment Income	(200)	0	
BCC - Twp Grant Heat Hydro Ins	(7,500)	(7,500)	(4,7)
BCC - Misc Rev	(2,000)	0	(1,5
TOTAL REVENUES - BCC	(22,975)	(13,000)	(16,4
EXPENSES			
BCC-Contract Serv-Ground	8,500	2,860	5,0
BCC-Bldg Maint	8,000	2,513	3,0
BCC -Insurance	1,200	1,129	1,2
BCC-Taxes	1,500	572	1,5
BCC-Stationary	775	0	2
BCC-Hydro	2,000	2,283	2,0
BCC-Misc Ball Equip etc	3,500	200	3,5
EXPENSES - BCC	25,475	9,557	16,4
Container	-	-	_
TOTAL EXPENSES - BCC	25,475	9,557	16,4
	ı		

(Surplus)/ Deficit	2,500	(3,443)	-

## 2021 Brechin and Beyond Budget

B & B			
			2021
	2020	2020	Proposed
Description	Budget	Actual	budget
REVENUES			
Brechin & Beyond - Misc Revenue Fr	-	-	-
Township Grant	(10,000)	(10,000)	(10,000)
From Reserves(Surplus)	(10,000)	0	(14,000)
TOTAL REVENUES - B&B	(20,000)	(10,000)	(24,000)
EXPENSES			
Admin Expenses	0	0	200
Bank Service Charges	0	0	0
Contracted Services	2,000	715	2,000
Contract Serv-Ground	0	0	0
Insurance	300	317	320
Projects	16,700	499	12,400
To Reserves - Capital and Contigency	1,000	1,000	8,380
TOTAL EXPENSES - B&B	20,000	2,531	24,000

(Surplus)/ Deficit
--------------------

#### 2021 Library Budget

LIBRARY			
			2021
	2020	0000 4 -41	Proposed
Description	Budget	2020 Actual	budget
REVENUES	(0.4.070)	(0.4.070)	(0.4.070)
Ont Conditional Grants	(24,370)	(24,370)	(24,370)
TD Summer Reading Program Reimbursement	(1,500)	0	(1,500)
Investment Income	(1,500)	0	(1,500)
Misc Rev	(2,100)	(510)	(2,000)
Fines	(5,500)	0	(5,500)
Township Grant	(388,041)	(388,041)	(388,041)
Reserves	(32,500)	0	(55,340)
TOTAL REVENUES - LIBRARY	(455,511)	(412,921)	(478,251)
EXPENSES			
Wages	255,685	197,667	272,076
Benefits	58,927	40,862	64,175
Advertising	3,000	1,303	3,000
Conf/Train/Mileage/Meals	3,000	902	2,000
Communications	3,000	2,538	3,000
Contracted Serv	3,000	646	3,000
Insurance	8,300	8,368	8,400
Postage	3,200	2,031	3,200
Rental Exp Bldg	78,000	78,000	78,000
Stationery	2,000	3,556	2,000
Subscriptions & Memberships	600	637	2,000
TD Summer Reading Program	1,500	-	600
Special Programming	300	-	1,500
Volunteer Appreciation	1,000	-	300
Misc Expense	1,500	739	1,500
	423,012	337,251	445,751
CAPITAL			
Capital Library Resources Memberships	7,000	1,544	7,000
Capital Library Computer Equipment	5,500	-	5,500.00
Capital Library Materials	16,000	12,198	16,000.00
Capital - Misc Equipment	4,000	-	4,000.00
	32,500	13,742	32,500.00
TOTAL EXPENSES - LIBRARY	455,512	350,993	478,250.67

(Surplus)/ Deficit	1	(61,928)	(0)